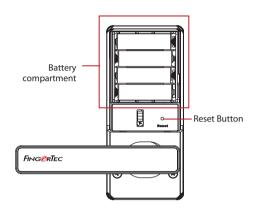
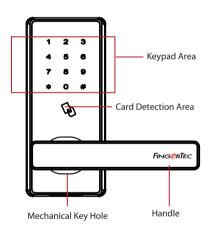


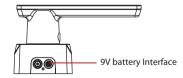
Quick Start Guide

Terminal Overview

• DL-30B







1 Download TimeTec Security App



Download TimeTec Security App to manage DL-30B Smart Lock efficiently.

To download the App, scan the QR Code below.





2 Register An Account

- 1. The lock owner or the initial person who handles the lock is the Admin.
- Before any user can access to TimeTec Security App, the Admin has to create an account using an email address of a user.
- The user will receive an email confirming that he has been registered an account by the admin

3 Activate the Account

- 1. Launch the TimeTec Security app that you have downloaded.
- 2. Activate your TimeTec Security account by following the instructions received in the email.

4 Login and Use

- 1. Login to the App by using the registered email and password.
- 2. Tap Menu > Smart Access > Unlock Doors
- 3. The App will start to search for nearby smart locks and display the list on screen
- 4. Tap Unlock to open the smart lock of your choosing

Note: Ignore the following smart lock operation steps if you are only using the App.

Commands for DL-30B without Using TimeTec Security App

Power On	Touch keypad to power on the smart lock
Register First Admin	Power on > 0 # > 3-digit user ID > Enter password/card
Register Admin	Power on > 0 # > Verify Admin > 1 > 1 > 3-digit user ID > Enter password / card
Register Normal User	Power on > 0 # > Verify Admin > $\frac{1}{1}$ > 1 > 3-digit user ID > Enter password/card
Delete by User Number	Power on > 0 # > Verify Admin > 2 > 1 > 3-digit user ID > Re-enter 3-digit user ID
Delete by Group	Power on > 0 # > Verify Admin > 2 > 2 > 1 or 2
Register Another Admin	Power on > 0 # > Verify Admin > 3 > 3-digit user ID > Re-enter 3-digit user ID > Enter password/card
Enable Normal Open	Power on > 0 # > Verify Admin > 4
Volume	Power on > 0 # > Verify Admin > 01 > Press 1 once will decrease the volume by 1 level, pressing 2 once will increase the volume by 1 level > #
Mute	Power on > 1 #

Note:

Password is a 6-digit number like 124890.

- When you verify an admin using a password, please end it with a #.
- Press * to cancel a registration if required in between registration process.

You can view the complete Admin & User Guide in the App or http://info.fingertec.com/DL30B-3